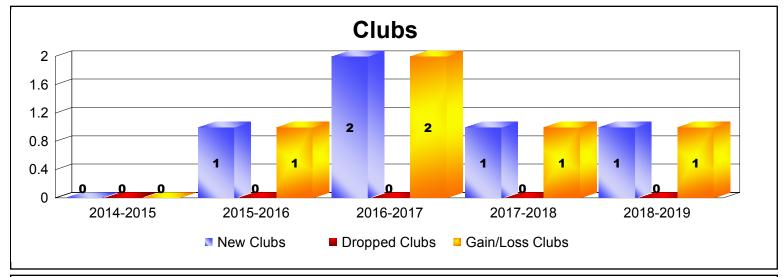
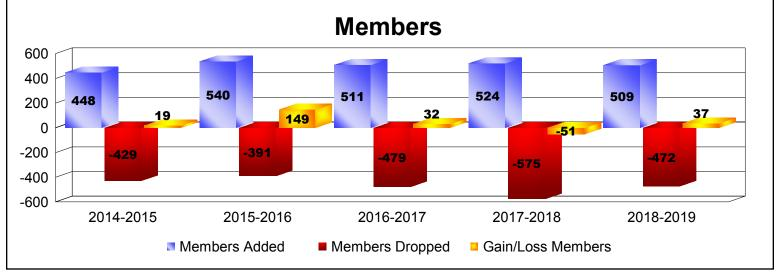
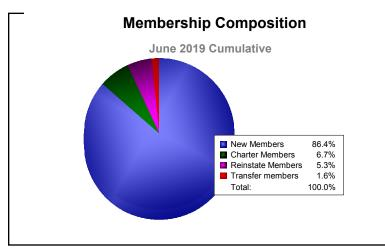
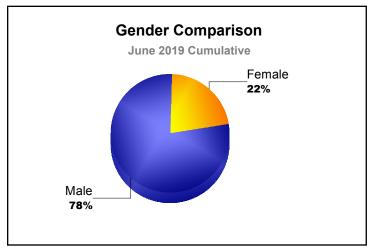
District 300D1 As of June 2019 Cumulative

Year	New Clubs	Dropped Clubs	Gain/ Loss Clubs	New Members	Charter Members	Reinstate Members	Transfer Members	Total Member Added	Total Members Dropped	Gain/ Loss Members
2014-2015	0	0	0	399	6	29	14	448	-429	19
2015-2016	1	0	1	437	64	26	13	540	-391	149
2016-2017	2	0	2	411	56	33	11	511	-479	32
2017-2018	1	0	1	451	37	28	8	524	-575	-51
2018-2019	1	0	1	440	34	27	8	509	-472	37
Average	1	0	1	428	39	29	11	506	-469	37









MBR0065 Page 1 of 1 10/3/2019 3:08:40PM